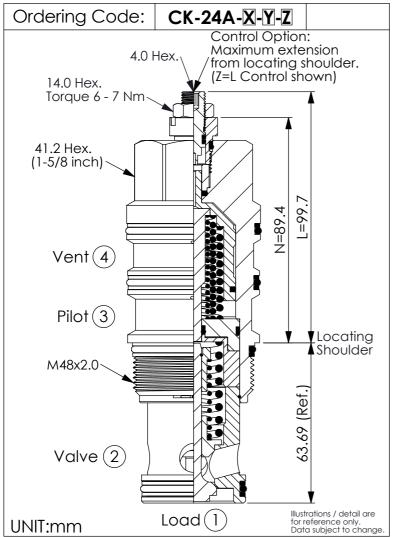
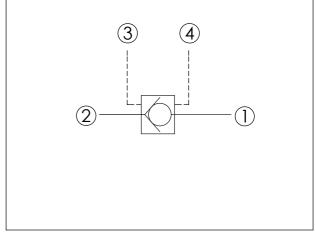


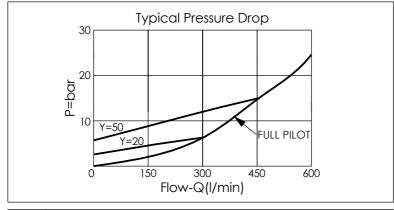
CHECK VALVE (Vented, Pilot-to-Open)





TECHNICAL DATA		
Max. Operating	oressure: 350	bar
Rated flow:	480	I/min
Cavity-Tooling:	24A-4 (24	AB-4)
Installation torque	e: 465 - 500	Nm
Weight:	1.53 (Z =N)	kg

- · Maximum Leakage Approximately (0.07 cc/min.)
- Approximately 1 drop (0.07 cc) of fluid will pass from the pilot area to the vented spring chamber every 4000 cycles.



X	OPERATION	
4C	2 to 1 (Free Flow) Sealed Pilot Piston Pilot Ratio 3:1	

Y	SPRINGS
	Cracking pressure
03	0.3 bar
10	1.0 bar
20	2.0 bar
35	3.5 bar
50	5.0 bar
70	7.0 bar

Z	OPTION	
N	Non-adjustable	
L	Leakproof hex. socket screw.	

Rev.230131