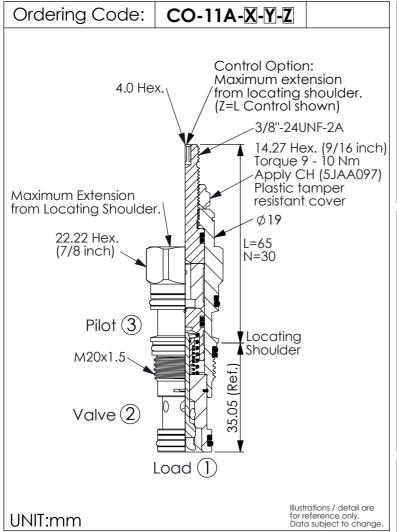
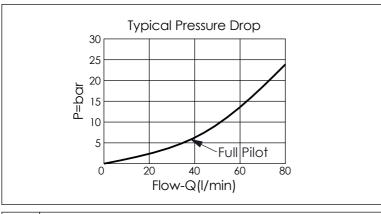
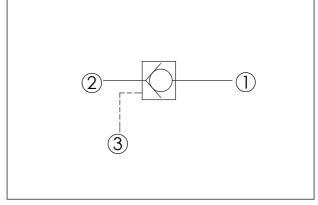


CHECK VALVE (Pilot-To-Open)





Y	SPRINGS	
	Cracking pressure	
007	0.07 bar	
03	0.3 bar	
10	1.0 bar	
20	2.0 bar	
35	3.5 bar	
50	5.0 bar	
70	7.0 bar	



TECHNICAL DATA				
Max. Operating	pressure: 350) bar		
Rated flow:	60	I/min		
Cavity-Tooling:	11A-3			
Installation torqu	ue: 40 - 50	Nm		
Weight:	0.127 (Z =N)	kg		

X	OPERATION	
30	② to ① (Free Flow) Pilot Ratio 3:1	
3C	2) to (1) (Free Flow) Sealed Pilot Piston Pilot Ratio 3:1	
3D	2) to (1) (Free Flow) Sealed Pilot Piston Pilot Ratio 4.2:1	
3E	2) to 1) (Free Flow) Sealed Pilot Piston Pilot Ratio 5:1	

Z	OPTION		
N	Non-adjustable		
NP	Non-adjustable With stainless steel external metal components (Buna-N Seal)		
L	Leakproof hex. socket screw.		
K	Handknob with Lock Knob. (Order Code: 6ZAK001)		

Rev.240924 B.137.101.E