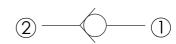
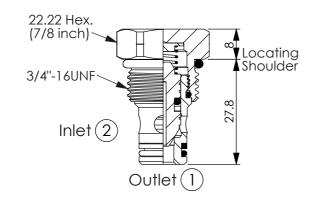


CHECK VALVE

(Free flow side to nose check valve)



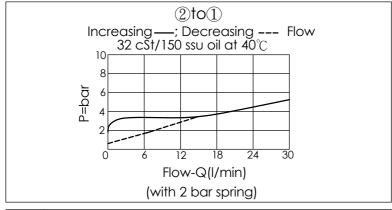




TECHNICA	AL DATA	
Max. pressure:	240	bar
Rated flow:	30	I/min
Cavity-Tooling:	08W-2	
Installation torque:	28 - 35	Nm
Weight:	0.05	kg
Installation Leakage 5 drops/minute ma	Approx x. at 240	kimately: bar

UNIT:mm

Illustrations / detail are for reference only.
Data subject to change.



X	OPERATION	
2A	② to ① (Free Flow) (with Sealed)	

Υ	SPRINGS	
•	Cracking pressure	
20	2.0 bar	
50	5.0 bar	

Z	OPTION
N	Non-adjustable 💷

Rev.240430

B.130.311.E