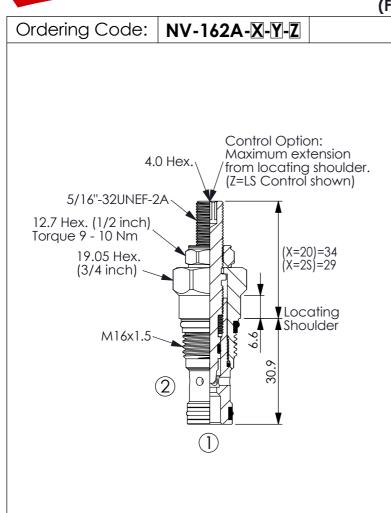
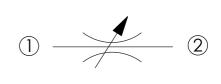


FLOW CONTROL VALVE (Stainless Steel All Metal Components)

(Fully Adjustable Needle, Compact Design)



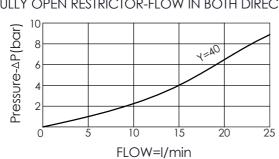


TECHNICAL DATA Max. operating pressure: 350 bar (Refer To Performance Chart) Rated flow: 15 I/min (Refer To Performance Chart) Cavity-Tooling: 162A-2 Installation torque: 27 - 33 Nm Weight: 0.067 kg

Performance Chart

UNIT:mm

FULLY OPEN RESTRICTOR-FLOW IN BOTH DIRECTIONS



Х	OPERATION	
20	Needle Valve (Standard Type)	
28	Needle Valve (Short Spindle Type)	
	(

Y	MAXIMUM NOMINAL ORIFICE DIAMETER	
40	Ø 4.0 mm	

Z	OPTIONS
LS	Leakproof hex. socket screw. With stainless steel all metal components

Rev.231228 B.302.700.E

Illustrations / detail are for reference only. Data subject to change.