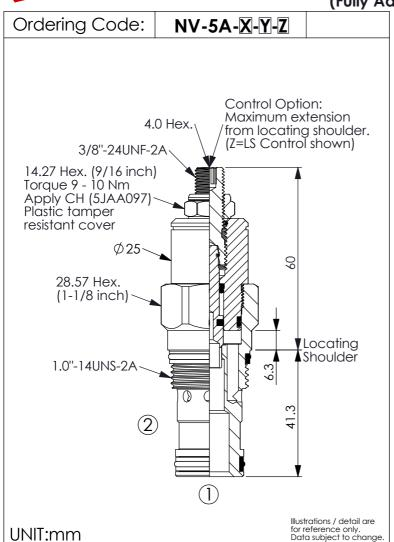
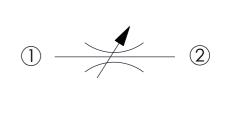



FLOW CONTROL VALVE (Stainless Steel All Metal Components)

(Fully Adjustable Needle with Sharp-Edge Orifice)





TECHNICA	AL DATA	
Max. operating pre (Refer To F	essure: 350 Performance	
Rated Flow: (Refer To F	50 Performance	l/min Chart)
Cavity-Tooling:	5A-2	
Installation torque:	60 - 70	Nm
Weight:	0.261	kg



Y	MAXIMUM NOMINAL ORIFICE DIAMETER		
63	Ø 6.3 mm		
33	Ø 3.3 mm		

X	OPERATION	
20	Fully Adjustable Needle with Sharp-Edge Orifice	

Z	OPTIONS	
LS	Leakproof hex. socket screw. With stainless steel all metal components	
		D 200 700 F