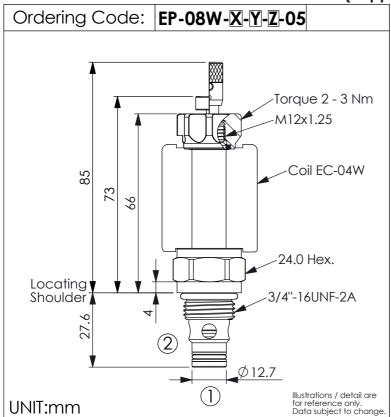
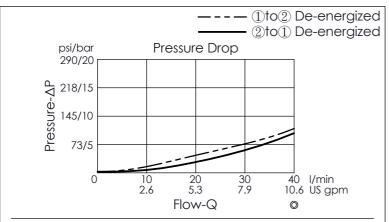


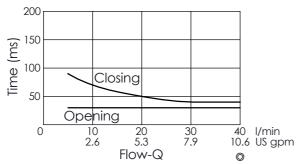
## **SOLENOID OPERATED VALVE**

(Pilot Operated)

(Poppet 2-Way Normally-Open Cartridge Style)

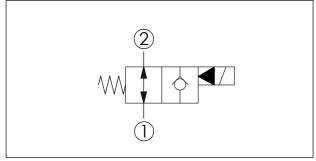






The performance curve or data is only for reference, as customers' using condition, pressure, flow, hydraulic fluid viscosity, cleanliness, temperature and so on are different, the curve or data will be different.

| Y  | OPERATION  |  |
|----|--|--|
| 04 | Normally-Open,Reverse Flow<br>De-energized ,Nose-in,Side-out Operation |  |
| 04 | Normally-Open,Reverse Flow<br>De-energized ,Nose-in,Side-out Operation |  |



| TECHNICA             | L DATA             |       |
|----------------------|--------------------|-------|
| Max.Operating pres   | sure: 350          | bar   |
| Rated flow:          | 40                 | I/min |
| Cavity-Tooling:      | 08W-2              |       |
| Installation torque: | 39 - 51            | Nm    |
| Weight:              | 0.127 <b>(Z</b> =N | 1) kg |
|                      |                    |       |

Internal Leakage Approximately: 0.15 cc/minute (3 drops/minute) max. at 350 bar

Hydraulic Fluid Viscosity Cleanliness Temperature Level: Please refer WINNER technical information.
(T.101.101.E HYDRAULIC FLUID (A)VISCOSITY)
(T.101.102.E HYDRAULIC FLUID (B)CLEANLINESS)
(T.101.103.E HYDRAULIC FLUID (C)TEMPERATURE)

Minimum Voltage Required: 90 % of nominal

Coils must be ordered separately

Mounting Position: unrestricted

| X  | STRUCTURE                                 |  |
|----|---|--|
| 2A | 2 Ports · 20 Watt. Coil<br>∅ 12.7 mm tube |  |
|    |   |  |

| Z | OPTIONS   |  |  |
|---|---|--|--|
| N | Non-adjustable 🔲  |  |  |
| P | Push Style<br>Manual Override   |  |  |
| Т | Push and Twist Style Manual Override (For emergency or test use only. Please keep at the normal operational position after turning counterclockwise.) (A larger force is required for downward push during high-pressure operations, please contact Winner's sales department.) |  |  |

Rev.241217 D.104.104.E